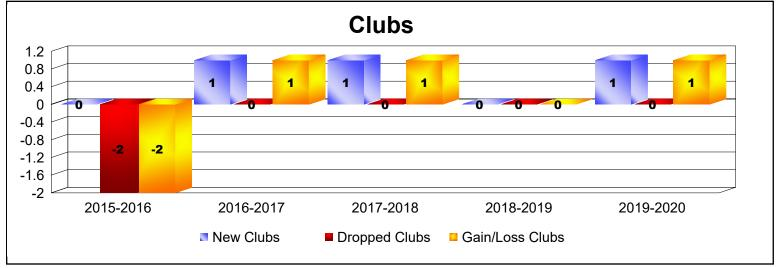
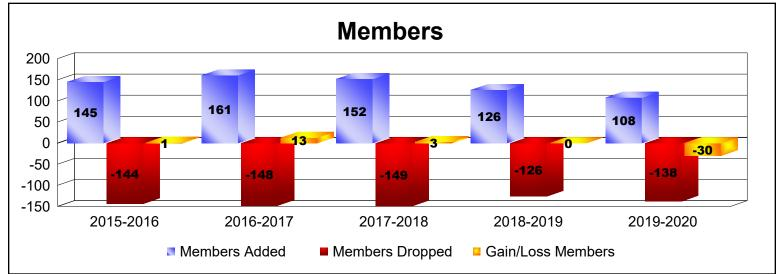
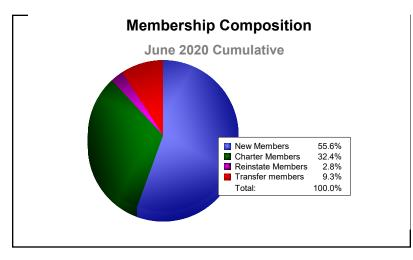
District A 12

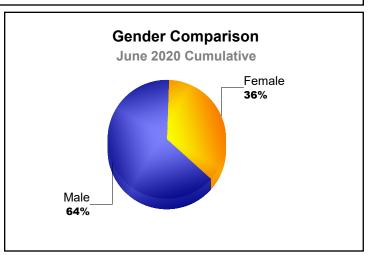
As of June 2020 Cumulative

Year	New Clubs	Dropped Clubs	Gain/ Loss Clubs	New Members	Charter Members	Reinstate Members	Transfer Members	Total Member Added	Total Members Dropped	Gain/ Loss Members
2015-2016	0	-2	-2	129	0	4	12	145	-144	1
2016-2017	1	0	1	128	20	3	10	161	-148	13
2017-2018	1	0	1	111	24	1	16	152	-149	3
2018-2019	0	0	0	112	0	7	7	126	-126	0
2019-2020	1	0	1	60	35	3	10	108	-138	-30
Average	1	0	0	108	16	4	11	138	-141	-3









MBR0065 Page 1 of 1 7/7/2020 3:47:33AM